Appendix 1. Indications for Antibiotics and Corresponding ICD-9-CM Codes

Cesarean delivery

ICD-9-CM procedure code 74.x or diagnosis code 669.7x

Preterm premature rupture of membranes (requires two codes)

ICD-9-CM diagnosis code 644.20 or 644.21 **and** ICD-9-CM diagnosis code 658.10, 658.11, 658.13, 658.20, 658.21, or 658.23

Chorioamnionitis

ICD-9-CM diagnosis 658.40, 658.41, or 658.43

Endometritis

ICD-9-CM diagnosis 670.0x, 670.1x, or 670.2x

Group B streptococcus colonization

ICD-9-CM diagnosis code V02.51

Infection

ICD9 diagnosis codes for pyelonephritis, pneumonia, systemic inflammatory response syndrome, sepsis, acute appendicitis, urinary tract infection, cholecystitis, or diverticulitis

3rd and 4th degree vaginal lacerations

ICD-9-CM diagnosis code 664.2x or 664.3x

Uterine tamponade

ICD-9-CM procedure code 75.8

Manual placenta extraction

ICD-9-CM procedure code 75.4

ICD-9-CM International Classification of Diseases, 9th Revision, Clinical Modification

Andrikopoulou M, Huang Y, Duffy CR, Stern-Asher CN, Wright JN, Goffman D, et al. Antibiotic use without indication during delivery hospitalizations in the United States. Obstet Gynecol 2019;134.

The authors provided this information as a supplement to their article.

Appendix 2. Antibiotics Included in Analysis

Penicillins

Amoxicillin

Amoxicillin/clavulanic acid

Ampicillin

Ampicillin/sulbactam

Benxylpenicillin (Penicillin G)

Carbenicillin

Cloxacillin

Dicloxacillin

Methicillin

Nafcillin

Oxacillin

Penicillin

Phenoxymethylpenicillin (Penicillin V)

Piperacillin/tazobactam

Ticaricillin/clavulanic acid

Cephalosporins

First generation

Cephalothin

Cephapirin

Cephradine

Cephalexin

Cefazolin

Cefadroxil

Second generation

Cefamandole

Cefaclor

Cefotetan

Cefoxitin

Cefuroxime

Cefmetazole

Cefonicid

Cefprozil

Loracarbef

Third generation

Andrikopoulou M, Huang Y, Duffy CR, Stern-Asher CN, Wright JN, Goffman D, et al. Antibiotic use without indication during delivery hospitalizations in the United States. Obstet Gynecol 2019;134.

The authors provided this information as a supplement to their article.

©2019 American College of Obstetricians and Gynecologists.

Ceftriaxone

Ceftazidime

Cefotaxime

Ceftizoxime

Ceftibuten

Cefixime

Cefperazone

Cefpodoxime

Cefdinir

Fourth generation

Cefepime

Aminoglycosides

Amikacin

Gentamicin

Tobramycin

Carbapenems

Doripenem

Ertapenem

Imipenem/cilastatin

Meropenem

Macrolides

Azithromycin

Clarithromycin

Clindamycin

Erythromycin

Fidaxomicin

Spiramycin

Fluoroquinolones

Ciprofloxacin

Levofloxacin

Moxifloxacin

Ofloxacin

Tetracyclines

Doxycycline

Tetracycline

Andrikopoulou M, Huang Y, Duffy CR, Stern-Asher CN, Wright JN, Goffman D, et al. Antibiotic use without indication during delivery hospitalizations in the United States. Obstet Gynecol 2019;134.

The authors provided this information as a supplement to their article.

©2019 American College of Obstetricians and Gynecologists.

O.	th	e	rs
O.		е	rs

Metronidazole

Vancomycin

Aztreonam

Linezolid

Daptomycin

Chloramphenicol

Sulfamethoxazole/trimethoprim

Nitrofurantin

Actinomycin

Rifampin

The antibiotics in the table were queried in the Perspective database for this analysis along with common trade names.

Andrikopoulou M, Huang Y, Duffy CR, Stern-Asher CN, Wright JN, Goffman D, et al. Antibiotic use without indication during delivery hospitalizations in the United States. Obstet Gynecol 2019;134.

The authors provided this information as a supplement to their article.

Appendix 3. Use of Individual Antibiotics Among Women by Type of Delivery

Antibiotics	Number of patients	Percent of women (%)
Cesarean delivery		
Cefazolin	1,307,914	68.86
Erythromycin	283,788	14.94
Ampicillin	175,933	9.26
Clindamycin	167,661	8.8
Cefoxitin	124195	6.5
Gentamicin	91,234	4.8
Penicillin	89,248	4.7
Cefotetan	32,427	1.7
Azithromycin	28,661	1.5
Cephalexin	22,516	1.2
Metronidazole	21,898	1.2
Vaginal delivery (with ind	ication for antibiotics)	
Penicillin	267,698	35.0
Ampicillin	246,630	32.2
Erythromycin	133,419	17.4
Clindamycin	52,803	6.9
Gentamicin	40,686	5.3
Cefazolin	35,354	4.6
Vancomycin	14,837	1.9
Azithromycin	14,078	1.8
Amoxicillin	9,711	1.3
Vaginal delivery with no in	ndication for antibiotics	
Erythromycin	467,585	16.3
Ampicillin	222,834	7.8
Penicillin	143,587	5.0
Cefazolin	69,549	2.4
Clindamycin	42,375	1.5
Gentamicin	30,877	1.1

47 additional antibiotics were administered to <1% of women undergoing cesarean, 46 to women undergoing vaginal delivery with an indication for antibiotics, and 49 to vaginal delivery with no indication for antibiotics. Evidence-based diagnoses for administration of antibiotics includes preterm premature rupture of membranes, endometritis, chorioamnionitis, GBS colonization, and other infectious complications.

Andrikopoulou M, Huang Y, Duffy CR, Stern-Asher CN, Wright JN, Goffman D, et al. Antibiotic use without indication during delivery hospitalizations in the United States. Obstet Gynecol 2019;134.

The authors provided this information as a supplement to their article.

Appendix 4. Adjusted and Unadjusted Models for Antibiotic Administration During Vaginal Delivery Hospitalizations With an Indication for Antibiotics

	Unadjusted model	Adjusted model
	risk ratio (95% CI)	adjusted risk ratio (95% CI)
Year		
2006	Referent	Referent
2007	0.99 (0.98, 0.99)**	0.99 (0.98, 0.99)**
2008	0.97 (0.96, 0.97)**	0.97 (0.97, 0.98)**
2009	0.97 (0.97, 0.98)**	0.97 (0.97, 0.98)**
2010	0.96 (0.95, 0.96)**	0.96 (0.96, 0.96)**
2011	0.96 (0.95, 0.96)**	0.97 (0.96, 0.97)**
2012	0.95 (0.95, 0.96)**	0.96 (0.96, 0.97)**
2013	0.95 (0.95, 0.95)**	0.96 (0.95, 0.96)**
2014	0.92 (0.92, 0.92)**	0.92 (0.92, 0.93)**
2015 1 st quarter	0.91 (0.90, 0.92)**	0.92 (0.91, 0.92)**
Age in years		, , ,
18-24	Referent	Referent
25-34	0.97 (0.97, 0.97)**	0.98 (0.98, 0.99)**
35-39	0.95 (0.95, 0.96)**	0.97 (0.97, 0.98)**
≥ 40	0.95 (0.95, 0.96)**	0.98 (0.97, 0.98)**
Marital Status		
Married	Referent	Referent
Single	1.03 (1.03, 1.03)**	1.03 (1.02, 1.03)**
Other/Unknown	1.01 (1.01, 1.01)**	1.00 (1.00, 1.01)
Race		
White	Referent	Referent
Black	1.01 (1.01, 1.02)**	1.00 (1.00, 1.00)
Other	0.99 (0.98, 0.99)**	0.99 (0.99, 0.99)**
Unknown	0.95 (0.90, 1.00)*	0.96 (0.91, 1.01)
Payer		
Medicare	1.02 (1.00, 1.03)*	1.03 (1.01, 1.04)**
Medicaid	1.02 (1.01, 1.02)**	1.00 (1.00, 1.00)
Commercial	Referent	Referent
Uninsured	0.97 (0.96, 0.98)**	0.97 (0.96, 0.98)**
Unknown	0.98 (0.97, 0.99)**	0.99 (0.98, 1.00)*
Rurality		
Urban	1.06 (1.05, 1.06)**	1.10 (1.10, 1.11)**

Andrikopoulou M, Huang Y, Duffy CR, Stern-Asher CN, Wright JN, Goffman D, et al. Antibiotic use without indication during delivery hospitalizations in the United States. Obstet Gynecol 2019;134.

The authors provided this information as a supplement to their article.

Rural	Referent	Referent
Hospital Teaching		
No	Referent	Referent
Yes	0.92 (0.92, 0.92)**	0.91 (0.90, 0.91)**
Hospital Bed Size		
<400	Referent	Referent
400-600	0.99 (0.99, 1.00)**	1.01 (1.01, 1.01)**
>600	0.95 (0.95, 0.95)**	1.01 (1.01, 1.02)**
Region of Hospital		
Northeastern	Referent	Referent
Midwest	1.24 (1.23, 1.24)**	1.21 (1.21, 1.22)**
South	1.12 (1.12, 1.13)**	1.08 (1.08, 1.09)**
West	1.12 (1.12, 1.13)**	1.07 (1.07, 1.08)**
Postpartum hemorrhage	1.05 (1.04, 1.05)**	1.05 (1.04, 1.05)**
Preeclampsia	1.03 (1.02, 1.03)**	1.03 (1.02, 1.03)**
Gestational diabetes	1.00 (1.00, 1.01)	1.02 (1.01, 1.02)**
Pregestational diabetes	1.03 (1.02, 1.04)**	1.04 (1.03, 1.06)**
Multiple gestation	1.01 (1.00, 1.02)	1.02 (1.01, 1.03)*

Adjusted model includes all of the factors in the table as well as adjustment for hospital-level clustering. *CI*, confidence interval. *p<0.05; **p<0.01. Evidence-based diagnoses for administration of antibiotics includes preterm premature rupture of membranes, endometritis, chorioamnionitis, GBS colonization, and other infectious complications.

Appendix 5. Adjusted and Unadjusted Models for Antibiotic Administration During Cesarean Delivery Hospitalizations

	Unadjusted model	Adjusted model
	risk ratio (95% CI)	adjusted risk ratio (95% CI)
Year		
2006	Referent	Referent
2007	1.00 (0.99, 1.00)*	1.00 (0.99, 1.00)*
2008	0.99 (0.99, 0.99)**	0.99 (0.99, 1.00)**
2009	1.00 (1.00, 1.01)*	1.01 (1.00, 1.01)**
2010	1.03 (1.02, 1.03)**	1.03 (1.02, 1.03)**
2011	1.03 (1.03, 1.03)**	1.03 (1.03, 1.04)**
2012	1.04 (1.03, 1.04)**	1.04 (1.04, 1.04)**
2013	1.04 (1.03, 1.04)**	1.03 (1.03, 1.04)**
2014	1.03 (1.03, 1.03)**	1.02 (1.02, 1.03)**
2015 1 st quarter	1.03 (1.02, 1.03)**	1.02 (1.02, 1.03)**
Age in years		
18-24	Referent	Referent
25-34	0.97 (0.97, 0.97)**	0.99 (0.99, 0.99)**
35-39	0.95 (0.95, 0.95)**	0.98 (0.98, 0.99)**
≥ 40	0.94 (0.94, 0.94)**	0.98 (0.98, 0.98)**
Marital Status		
Married	Referent	Referent
Single	1.02 (1.02, 1.02)**	1.01 (1.01, 1.01)**
Other/Unknown	0.98 (0.98, 0.98)**	0.98 (0.98, 0.98)**
Race		
White	Referent	Referent
Black	1.01 (1.01, 1.01)**	1.00 (1.00, 1.00)*
Other	0.96 (0.96, 0.96)**	0.98 (0.98, 0.98)**
Unknown	1.04 (1.02, 1.06)**	1.01 (1.00, 1.03)
Payer		
Medicare	1.02 (1.02, 1.03)**	1.03 (1.03, 1.04)**
Medicaid	1.04 (1.03, 1.04)**	1.01 (1.01, 1.01)**
Commercial	Referent	Referent
Uninsured	1.03 (1.02, 1.03)**	1.01 (1.01, 1.01)**
Unknown	1.01 (1.01, 1.02)**	1.00 (1.00, 1.00)
Rurality		
Urban	0.97 (0.97, 0.97)**	1.02 (1.02, 1.02)**

Andrikopoulou M, Huang Y, Duffy CR, Stern-Asher CN, Wright JN, Goffman D, et al. Antibiotic use without indication during delivery hospitalizations in the United States. Obstet Gynecol 2019;134.

The authors provided this information as a supplement to their article.

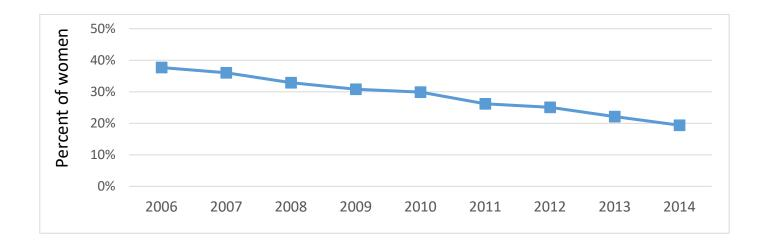
^{©2019} American College of Obstetricians and Gynecologists.

Rural	Referent	Referent
Hospital Teaching		
No	Referent	Referent
Yes	0.92 (0.92, 0.92)**	0.97 (0.97, 0.97)**
Hospital Bed Size		
<400	Referent	Referent
400-600	0.95 (0.95, 0.96)**	0.97 (0.97, 0.97)**
>600	0.93 (0.93, 0.94)**	0.98 (0.97, 0.98)**
Region of Hospital		
Northeastern	Referent	Referent
Midwest	1.29 (1.29, 1.30)**	1.27 (1.27, 1.28)**
South	1.30 (1.29, 1.30)**	1.27 (1.27, 1.27)**
West	1.23 (1.23, 1.24)**	1.20 (1.20, 1.21)**
Postpartum hemorrhage	1.02 (1.02, 1.03)**	1.03 (1.03, 1.03)**
Preeclampsia	1.01 (1.00, 1.01)**	1.00 (1.00, 1.00)
Gestational diabetes	1.00 (0.99, 1.00)*	1.00 (1.00, 1.01)*
Pregestational diabetes	1.02 (1.01, 1.02)**	1.01 (1.01, 1.02)**
Multiple gestation	0.99 (0.99, 0.99)**	0.99 (0.99, 1.00)*

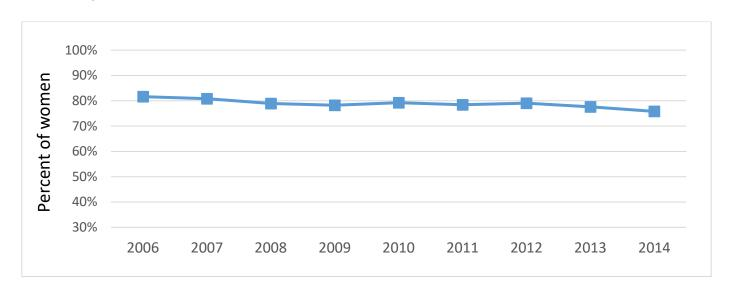
Adjusted model includes all of the factors in the table as well as adjustment for hospital-level clustering. *CI*, confidence interval. *p<0.05; **p<0.01. Evidence-based diagnoses for administration of antibiotics includes preterm premature rupture of membranes, endometritis, chorioamnionitis, GBS colonization, and other infectious complications.

Appendixes 6–8 demonstrate the proportion of women each year receiving antibiotics based on vaginal versus cesarean delivery, and if vaginal delivery occurred whether there was an evidence-based diagnosis for administering antibiotics including preterm premature rupture of membranes, endometritis, chorioamnionitis, GBS colonization, and other infectious complications. Only hospitals that contributed data over the entire study period are included in this analysis.

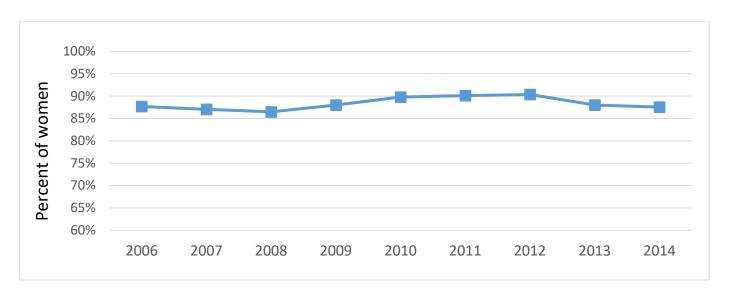
Appendix 6. Proportion of women by year receiving antibiotics with vaginal delivery (no indication for antibiotics).



Appendix 7. Proportion of women by year receiving antibiotics with vaginal delivery (indication for antibiotics).



Appendix 8. Proportion of women by year receiving antibiotics with cesarean delivery.



Appendix 9. Proportion of women by year receiving antibiotics excluding erythromycin with vaginal delivery (without an indication for antibiotics) with additional exclusions. This figure demonstrates the proportion of women each year receiving antibiotics excluding erythromycin who underwent vaginal delivery without an evidence-based diagnosis for administering antibiotics. Women with penicillin allergy are excluded from this sensitivity analysis. Women with premature rupture of membranes, preterm delivery, preterm labor, and delayed or prolonged labor were additionally excluded.

