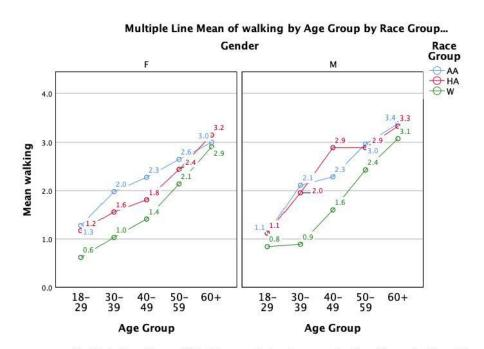
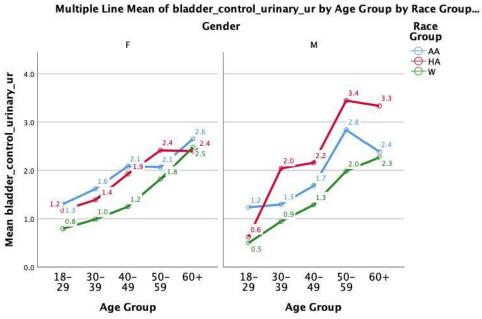
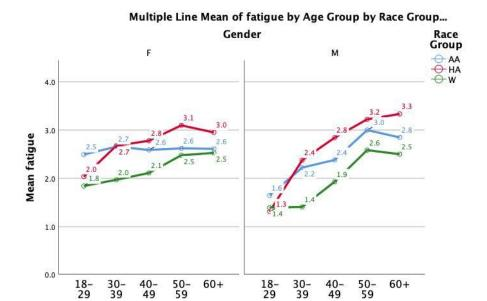
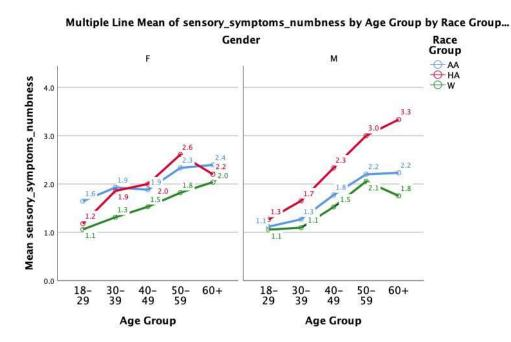
Supplemental Figure e-1. Indivudal domain score in women (left of each panel) and men (right of each panel) stratified by age and race/ethnicity. Abbreviations: W – white (green); AA – African-American (blue); HA – Hispanic-American (red)





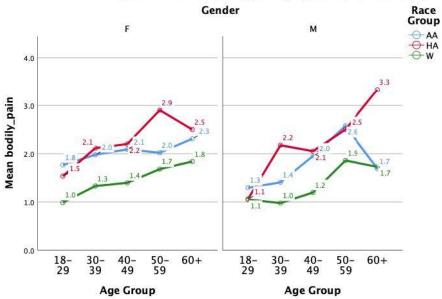


Age Group

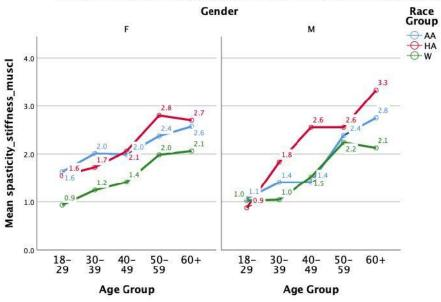


Age Group

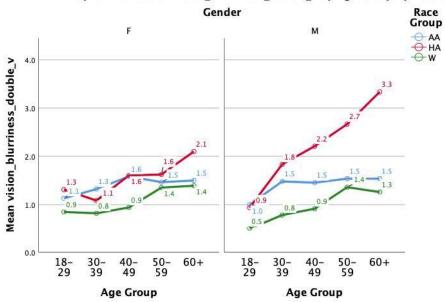
## Multiple Line Mean of bodily\_pain by Age Group by Race Group...



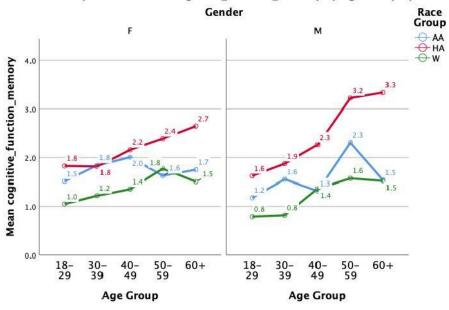
### Multiple Line Mean of spasticity\_stiffness\_muscl by Age Group by Race Group...



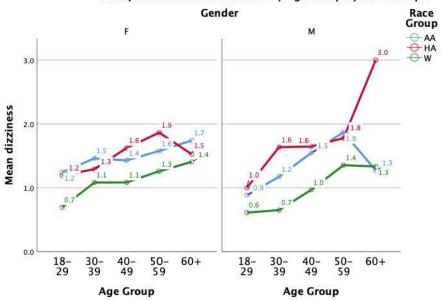
### Multiple Line Mean of vision\_blurriness\_double\_v by Age Group by Race Group...



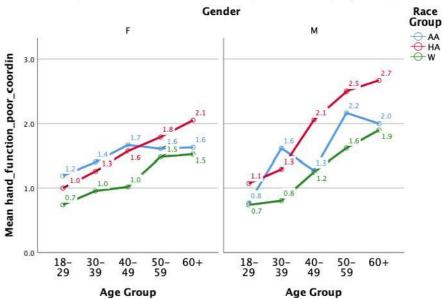
# Multiple Line Mean of cognitive\_function\_memory by Age Group by Race Group...



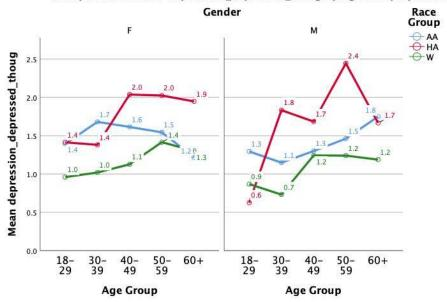
### Multiple Line Mean of dizziness by Age Group by Race Group...



# Multiple Line Mean of hand\_function\_poor\_coordin by Age Group by Race Group...



### Multiple Line Mean of depression\_depressed\_thoug by Age Group by Race Group...



### Multiple Line Mean of anxiety\_feelings\_of\_stress by Age Group by Race Group...

