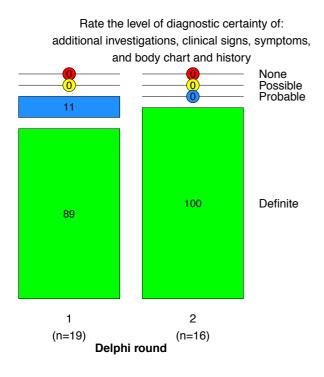
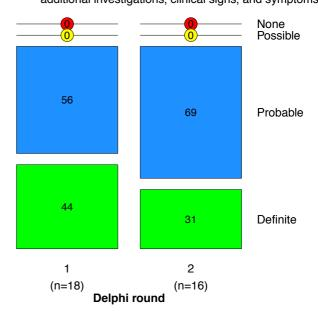
Supplementary Digital Content 4

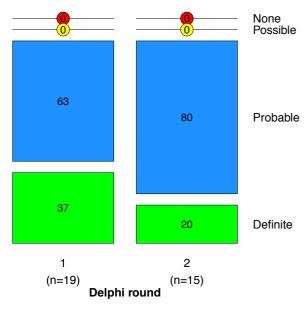
Figure. Delphi survey: level of diagnostic certainty achieved by individual assessment types and combinations of these assessments when assessing whether a pain is 'definite', 'probable' or 'possible' neuropathic pain



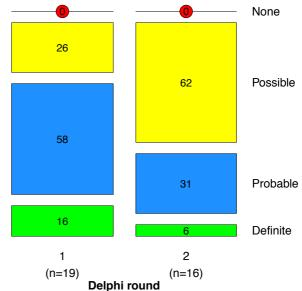
Rate the level of diagnostic certainty of: additional investigations, clinical signs, and symptoms

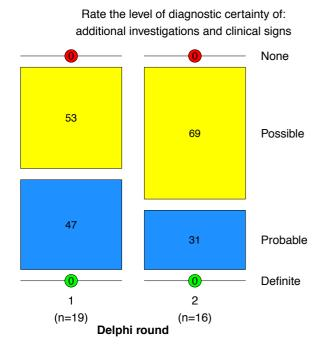


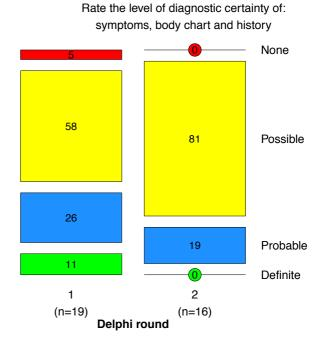
Rate the level of diagnostic certainty of: clinical signs, symptoms, body chart and history



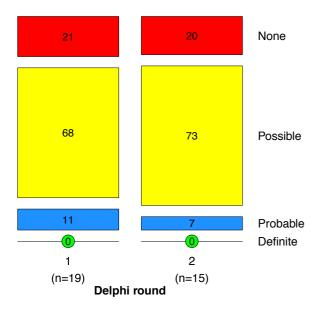
Rate the level of diagnostic certainty of: clinical signs and symptoms



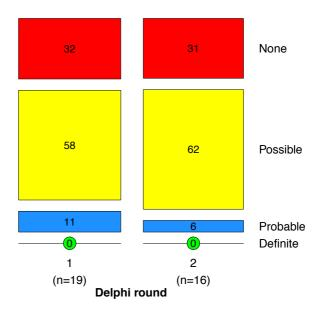




Rate the level of diagnostic certainty of: clinical signs only



Rate the level of diagnostic certainty of: symptoms only



Rate the level of diagnostic certainty of: additional investigations only

